

NOTES:

- 1. DO NOT SCALE DRAWING.
- 2. LEFT HAND DOOR SHOWN.
- 3. DIMENSIONS ARE IN INCHES/(MM).

DIM. "A"

8

(203)

3-5/8

(92)

CLOSER PLATE

- 4. CAUTION: SEX NUTS ARE REQUIRED FOR ATTACHMENT OF COMPONENTS TO UNREINFORCED DOORS AND TO WOOD OR PLASTIC FACED COMPOSITE TYPE FIRE DOORS, UNLESS AN ALTERNATIVE METHOD IS IDENTIFIED IN THE INDIVIDUAL DOOR MANUFACTURER'S LISTINGS.
- 5. MAXIMUM OPENING 180°.

ANGLE

6. SEE CATALOG FOR HOLD OPEN RANGE INFORMATION.

DIM. "B"

10-7/8

(276)

6-1/2

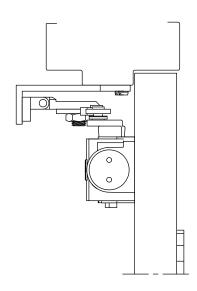
(165)

SOFFIT

7. OPTIONAL DPK FASTENERS (DPK89) FOR STEEL DOOR & FRAME ONLY.

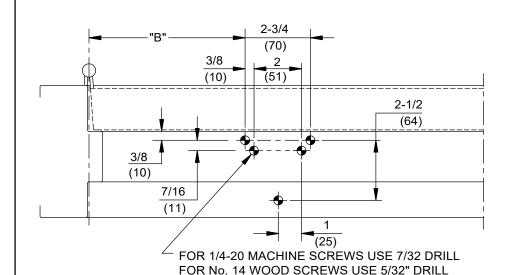
(-, -		OF	DIM
	FACE OF STOP	OPENING	CLC
 		TO 100°	(20
		OVER 100°	3- (9
**	FOR 1/4-20 MACHINE SCREWS FOR No. 14 WOOD SCREWS US DPK FASTENERS DRILL 1/8" PI FOR SEX NUTS USE 3/8" DRILL FOUR (4) HOLES IN DOOR FOR	SE 5/32" DRIL LOT HOLE	

DPK FASTENERS DRILL 1/8" PILOT HOLE FIVE (5) HOLES IN SOFFIT FOR BRACKET



DOOR CLOSER MODELS: 8916, 8956 FHP PARALLEL ARM INSTALLATION (PUSH SIDE MOUNT)



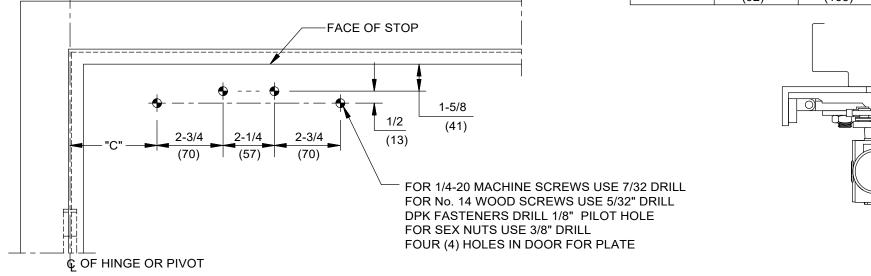


DPK FASTENERS DRILL 1/8" PILOT HOLE FIVE (5) HOLES IN SOFFIT FOR BRACKET

NOTES:

- 1. DO NOT SCALE DRAWING.
- 2. LEFT HAND DOOR SHOWN.
- 3. DIMENSIONS ARE IN INCHES/(MM).
- 4. CAUTION: SEX NUTS ARE REQUIRED FOR ATTACHMENT OF COMPONENTS TO UNREINFORCED DOORS AND TO WOOD OR PLASTIC FACED COMPOSITE TYPE FIRE DOORS, UNLESS AN ALTERNATIVE METHOD IS IDENTIFIED IN THE INDIVIDUAL DOOR MANUFACTURER'S LISTINGS.
- 5. MAXIMUM OPENING 180°.
- 6. SEE CATALOG FOR HOLD OPEN RANGE INFORMATION.
- 7. OPTIONAL DPK FASTENERS (DPK89) FOR STEEL DOOR & FRAME ONLY.

ANGLE OF OPENING	DIM. "C" PLATE	DIM. "B" SOFFIT PLATE
TO 100°	8 (203)	10-7/8 (276)
OVER 100°	3-5/8 (92)	6-1/2 (165)



DOOR CLOSER MODELS: 8916, 8956 FHP PARALLEL ARM INSTALLATION (PUSH SIDE MOUNT) WITH PLATE DP89

